

11421 Kiley Drive • Huntley, IL 60142 • USA

## CCS ELECTRICAL CONTROL PANEL FEATURES

## **TYPICAL HARDWARE**

- UL/CE Compliant
- Hoffman Rital Saginaw or like Nema 12 enclosures painted factory gray
- Enclosure air conditioning and lighting
- Siemens S7-315 PLC w/12" Comfort Touch Wide Screen
- Siemens lockable flange disconnect and individual disconnects where needed
- Siemens main circuit breaker sized as needed
- Siemens Micromaster 440 VFD's and IEC AC motor controls
- Siemens 22 mm start/stop/alarm clear buttons with engraved phenolic legend plates
- Siemens emergency stop button
- Duplex (external) receptacle for laptop and test equipment
- Voltage filter to protect PLC power supply on 120vac control systems
- Audible alarm horn and silence button feature
- API brand Load cell amplifiers

## **TYPICAL FEATURES**

- Multi level password protection
- Remote access for troubleshooting and program changes via customer supplied VPN
- CAD CAM machine graphics with live machine animation
- Multilingual help screens
- Self diagnostics with alarming and alarm history log stored on SD card
- VFD motor speed and amps display
- SD card program storage
- Active blend line weight control with trickle speed feature for more accuracy
- Weight trending and graphs
- Recipe management with operator set up screen for custom recipes
- Card feed roll metal detection
- Card Speed sensor to prevent overloading
- Motion detecting opener and card safety enclosures
- CAD CAM panel drawing including field wire drawing Hard and digital copy

NOTE: TYPICAL HARWARE/FEATURES MAY CHANGE FROM JOB TO JOB





**BLEND LINE CONTROL PANEL** 



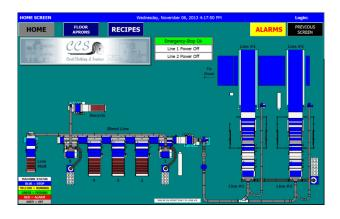
AIR CONDITIONED CARD PANEL



**BLEND LINE CONTROL PANEL** 

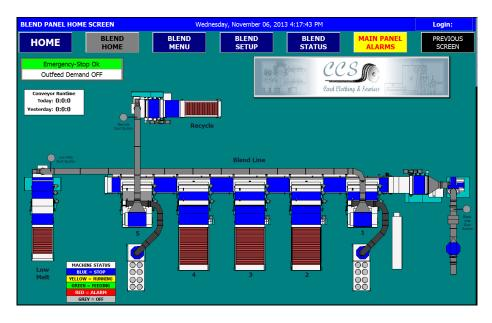


CARD PANEL WITH TOUCH SCREEN

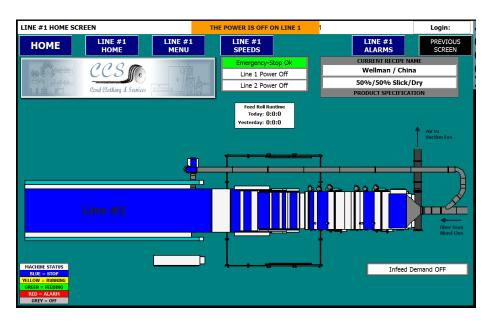


HOME SCREEN SHOT INCLUDING BLEND AND (2) CARDS





**BLEND LINE SCREEN SHOT** 



**CARD LINE SCREEN SHOT** 

www.ccsloft.com